


my.WOODDALE.com Self Service Portal

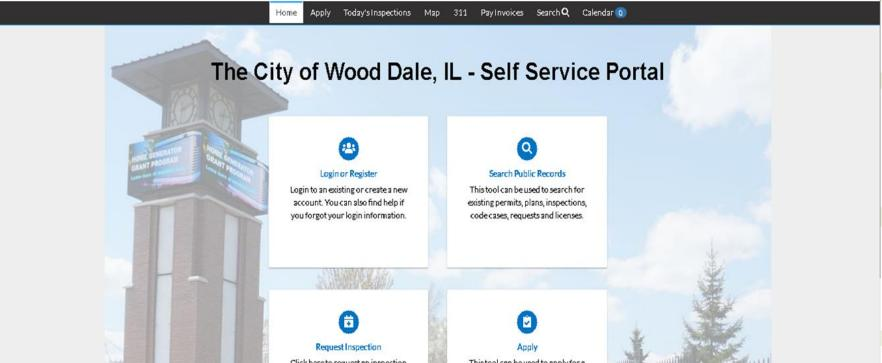
Paying an Invoice https://my.wooddale.com






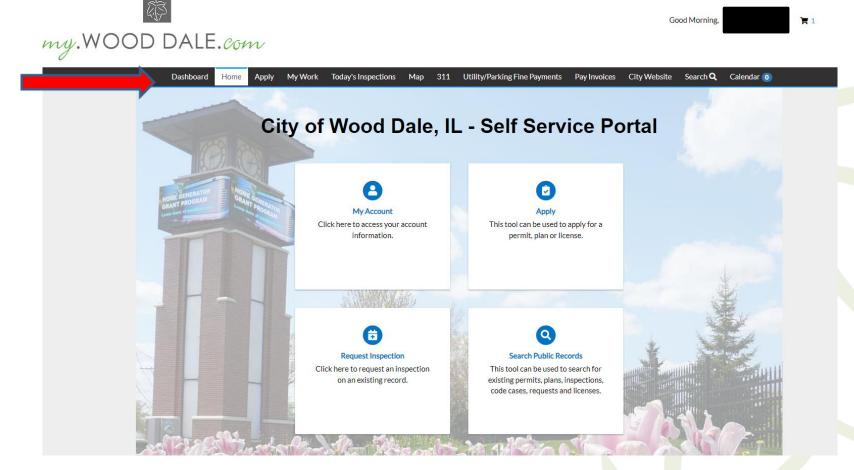






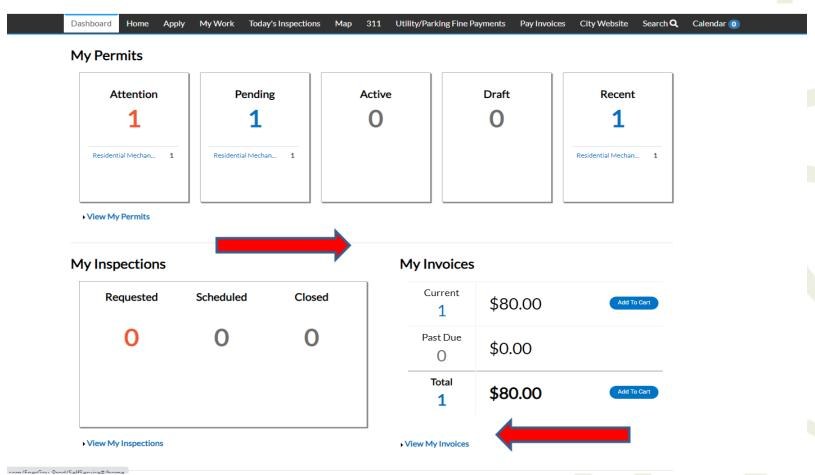
Step 1. Log In to your My.WoodDale.com account.





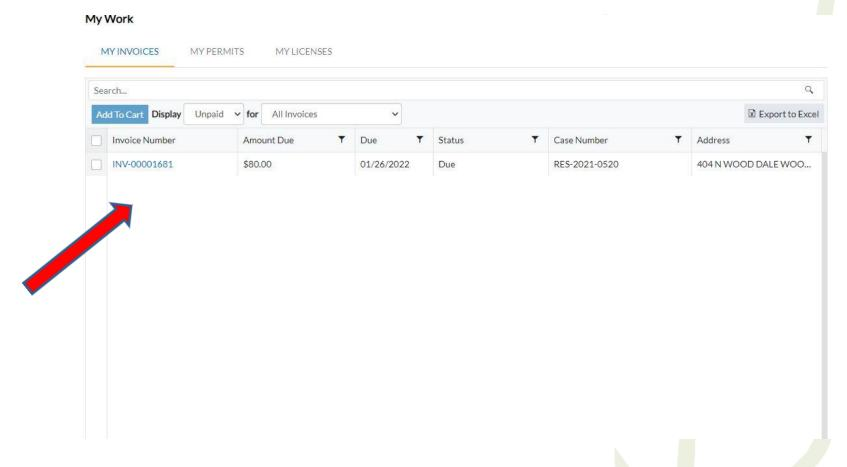
Step 2. Click on "Dashboard".






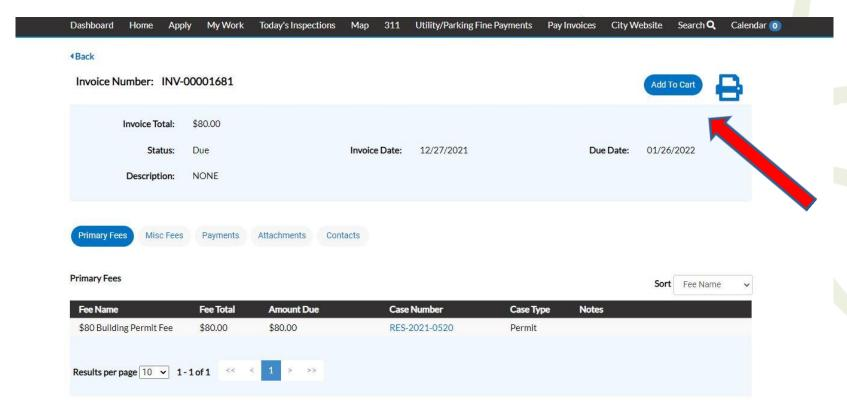
Step 3. Scroll down to "My Invoices". View My Invoices.





Step 4. Click on blue hyperlink for the invoice number.





Step 5. Review fees and "Add to Cart".



◆Back

Shopping Cart

Invoice: INV-00001681	Description: RES-2021-0520			
Due Date: 01/26/2022	\$80.00			
Case Number	Project	Case Address	Amount Due	Remove
RES-2021-0520	404 N WOOD DALE WOOD DALE IL 60191	\$80.00		
Top	Main Menu			

Step 6. Review cart and Check Out.



\$80.00

Total

Total \$80.00





Invoice #	Item Description	Quantity	Unit Price	Total Price
INV-00001681	RES-2021-0520	1	\$80.00	\$80.00
			Item Total:	\$80.00
			Service Fee:	\$2.36
			Order Total:	\$82.36

Payment Details Cardholder Name Billing Street Billing Zip Code Card Type Card Number Expiration Date Month... CVV Code Pay Now-\$82.36

Step 7. Enter credit card information and click "Pay Now". A service fee is applied to all invoices paid online.



After payment is received. You will receive confirmation.



Questions or need additional assistance? Contact the City Hall at (630) 766-4900.